National Home Network Strategy: Case Korea

Master's Thesis:

Helsinki University of Technology – Department of Electrical and Communications Engineering



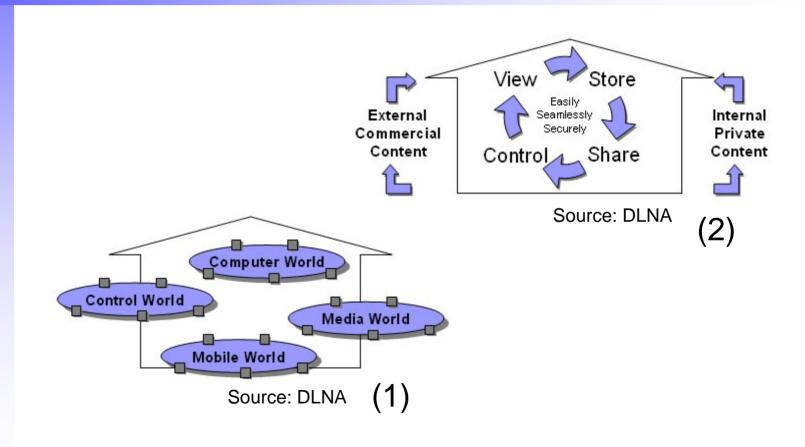
- Digital Home Standardization
- Home Networking Architectures
- Basic Facts of South Korea
- National Home Network Strategy

Supervisor:

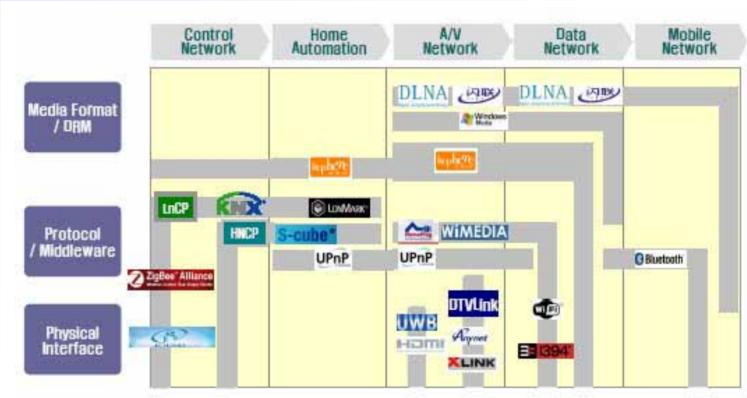
Prof. Heikki Hämmäinen

A Leader in Commercialization

Digital Home – A Popular Vision

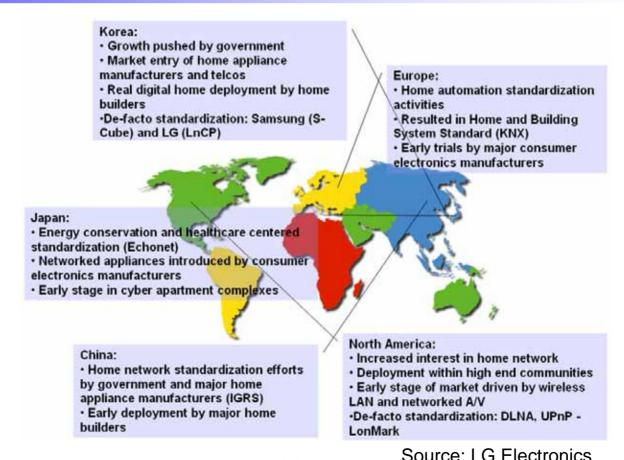


Digital Home – A Plethora of Standards



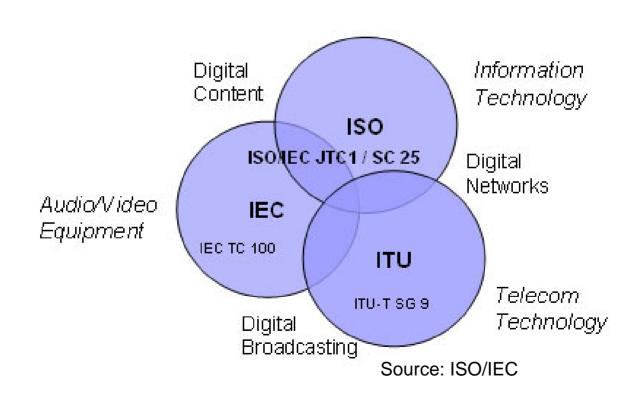
Source: LG Electronics

Digital Home – A Regional Perspective

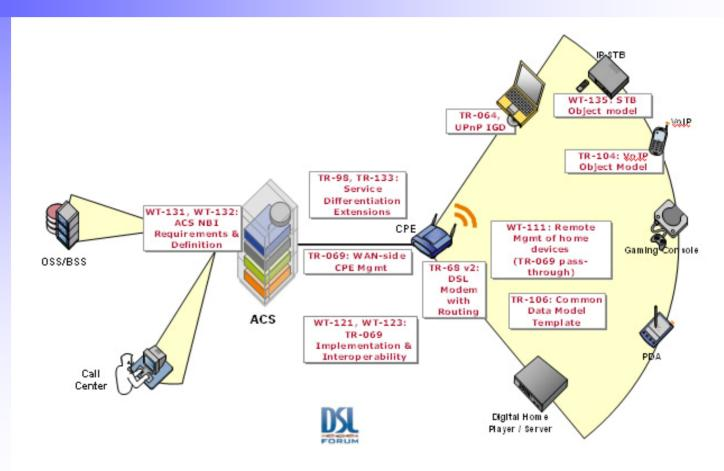


31.1.2006 Markku Kilpinen Source: LG Electronics Menu

Digital Home – Activities of SDOs



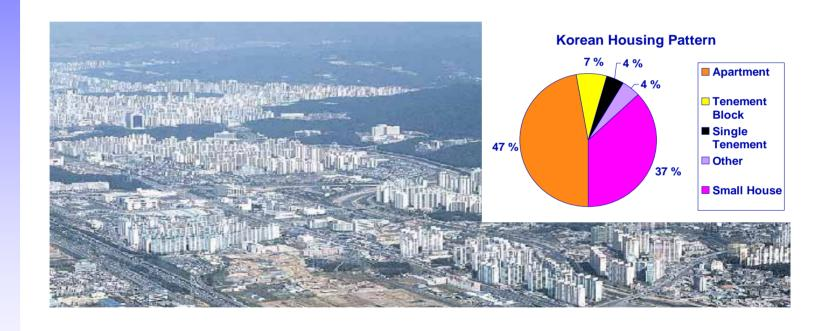
Home Networking Architectures – DSLHome, CableHome & NGN@Home



South Korea – Basic Facts (1/2)

South Korea in Figures		
Area	98,190 sq km (1/3 of Finland with 340,000 sq km)	
Population		
	(5.2 million for Finland)	
Population Density	y 484 / sq km (32 times > than Finland with 15 / sq km)	
Urbanization	81,.3% (22 million live in Seoul)	
Households	17 million (2.2 million for Finland)	
GDP	680.7 (billion USD) (US 11,735 – EU25 12,723 – World 39,503)	
GNI Per Capita		
	(US 37,870 – EU25 22,810 – World 5,110)	
Arable Land	18% arable, 65% mountains (60 % of Finland forests, 10% under water)	

Land of Apartment Forests: Residential Wellfare A Concern



South Korea – Basic Facts (2/2)

General	Currency: South Korean Won (KRW) Government: Republic Languages: Korean Religion: Christian, Buddhist	
R&D Investment	Total investment (2003): US\$ Million / % of GDP 284,600 / 2.62 (USA), 124,000/ 3.12 (Japan), 60,000 / 2.50 (Germany)	
R&D Funding	Funding sources: Public / Private / Foreign (%) 24,7 / 75.1 / 0.2 (Korea, 2003), 33.8 / 66.2 (USA, 2002), 26.6 / 73.0 / 0.4 (Japan, 2001), 31.9 / 66.0 / 2.1 (Germany, 2001)	
Patent Applications	International applications (2003): 39,250 (USA), 16,774 (Japan), 13,979 (Germany)	

Sources: CIA Fact Book, PriceWaterHouseCoopers, National Statistics Office, KITA

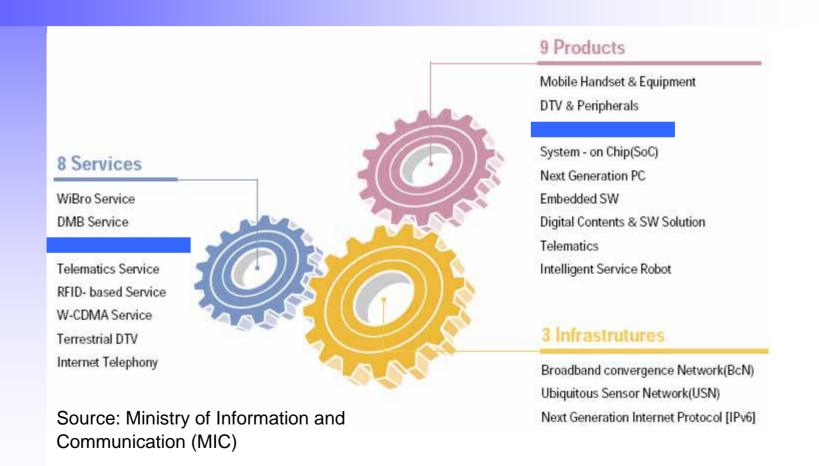
10th Largest Economy – Strongest Industrial Sectors



South Korea – National Benchmarks

Vision	Technology development direction	Comparison with No.1 country in the world	
		Level (%)	Gap (Yr)
Realization of Society based on Knowledge, Information and Intelligence	- Communication at any time and in any place - Innovation of contents and services	72.9 69.8 73.4	3.2 3.5 3.6
Promotion of Health Life Society	Development and commercialization of new medicines Innovation of disease prevention/diagnosis/treatment	58.7 62.5	5.1 4.8
Promotion of Environment/Energy Frontier	- Environmental innovation of realizing pleasant and healthy life - Efficient/stable/environment-friendly energy supply and industrialization	54.4 63.3	8.8 6.3
Value Creation of Key Industries	, , , , , , , , , , , , , , , , , , , ,		7.8 6.6 4.8 5.1
Enhancing National Security and Prestige	- Entering into the age of space aviation - Food security/ resources conservation	46.5 63.0	11.9 6.4
Source: Ministry of Science and Technology (2005) Average			5.8

IT-839 Strategy: Future Growth Engines of Korean Economy



National Home Network Strategy: Government Pushed Growth

- Deployment of 10 million households by 2007 in Korea
- Development of convergent server, wireless technologies and service models
- Certification of the "Home Network Service"
- Amendment to housing law currently under study in the ministry

National Home Network Strategy: Government Measures and Funding

Funding	Amount	Description
R&D projects	45\$ million	Home Network Technology Research Centers have been established in Hanyang and Inha universities
Pilot projects	1,5\$ million	For two pilot projects participated by two lead by SKT and KT
Ubiquitous Dream Hall	1,7\$ million	Built by Korea's leading IT companies to provide the public an opportunity to experience ubiquitous networking
Industry promotion	10\$ million	for construction companies to subsidize the cost of digital home installations

Home Networking Industry Consortia

		KT Consortium (44)	SKT Consortium (39)	
# of	Trial Homes	Seoul, Gyunggi, Daegu, Gwangju (700)	Seoul, Gyunggi, Busan, Daejon (600)	
# of Trial Services		25	24	
M e m be r s	Telco	KT, KTF	SKT, Hanaro	
	Broadcasting	Terrest.: KBS, EBS, MBC Satellite: Skylife	Terrest.: SBS Cable: CJ CableNet	
	Construction	Samsung, Hyundai, Daelim, Korea National Housing Corporation	Daewoo, Lotte, LG, SK	
	White goods	Samsung, Winia Mando, Rinnai	LG, Daewoo	
	SI /NI	HT, Seoul Commtech, Daelim I&S, Samsung SDS	TechnoVillage	
	Home Gateway	ICross Technology, Samsung, Commax, Mercury	Lucent, LG, RPA Networks	
	Contents	KT, NHN, Yetoo, Enwise	Nate, Daum	

Source: iCross Technology

South Korea: A Leader in Commercialization

Appliance manufacturers:

- Samsung "Homevita"
- LG "HomNet"

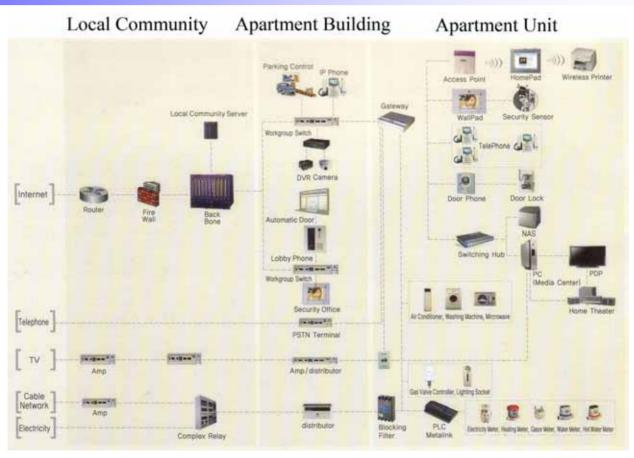
Telecom operators:

- KT "HomeN"
- SKT Digital Home

Different segments:

New apartments / Existing homes

Example: Samsung HomeVita – Home Network Configuration



Example: SKT Digital Home Services (3Q/2005)

Package	Lite - Security	Deluxe – Control		Premium -Infotainment
	-Burglar security -Fire security -Gas security	-Lighting control -Gas valve control -Electronics control -Mode control -Computer control +Lite package		-VOD -Family locator -Home messaging + Deluxe package
Options	-Pet Care			
Options	-Digital Picture Fram -Video Phone -Home Monitoring -Door Contro	e		
Notes	SK Telecom broadband connection requiredHousehold appliances must be purchased separately			

