## S-38.121 Routing in Telecommunication Networks

Prof. Raimo Kantola raimo.kantola@hut.fi, Tel. 451 2471 Reception SE323, Wed 10-12

M.Sc. Nicklas Beijar nbeijar@netlab.hut.fi, Tel. 451 5303 Reception: SE327, Fri 11-13

Assistant: Xiaole Bai

S-38.121 / RKa, NB / S-03

1-1

#### Information

Course home page: http://www.netlab.hut.fi/opetus/s38121/

Newsgroup: opinnot.sahko.s-38.tietoverkkotekniikka

S-38.121 / RKa, NB / S-03

## Agenda – Fall 2003

Lectures Wed 14-16 in hall S3 and

Fri 9-11 in hall S4

In English

1st half semester

Exercises Wed 8-10 in hall S4

In English

Exam 3.11.2003 13-16 in hall S4 (S1)

S-38.121 / RKa, NB / S-03

## Agenda – Fall 2003

Day	Time		Topic	Lecturer	Finnish slides	English slides
Wed 10.9	14-16	Lecture 1	Routing in circuit networks 1	RKa		
Fri 12.9	9-11	Lecture 2	Routing in circuit networks 2	RKa		
Wed 17.9	8-10	Exercise 1		BXL		
Wed 17.9	14-16	Lecture 3	Routing in the Internet: IP, ICMP, ARP	NB		
Fri 19.9	9-11	Lecture 4	Distance vector routing: Principles, Bellman-Ford	NB		
Wed 24.9	8-10	Exercise 2		BXL		
Wed 24.9	14-16	Lecture 5	Distance vector routing: RIP, RIP-2	NB		
Fri 26.9	9-11	Lecture 6	Link state routing: Principles, Dijkstra	NB		
Wed 1.10	8-10	Exercise 3		BXL		
Wed 1.10	14-16	Lecture 7	Link state routing: OSPF, CIDR	NB		
Fri 3.10	9-11	Lecture 8	PNNI routing	NB		
Wed 8.10	8-10	Exercise 4		BXL		
Wed 8.10	14-16	Lecture 9	Multicast routing 1: Algorithms	NB		
Fri 10.10	9-11	Lecture 10	Multicast routing 2: IGMP, DVMRP, PIM, MOSPF	NB		
Wed 15.10	8-10	Exercise 5		BXL		
Wed 15.10	14-16	Lecture 11	Mobile IP, Introduction to IPv6	NB		
Fri 17 .10	9-11	Lecture 12	Routing in Ad hoc networks	NB		
Wed 22.10	8-10	Exercise 6		BXL		

S-38.121 / RKa, NB / S-03

#### Material

- A. Girard: Routing and dimensioning in circuit switched networks
  - Chapters 1 and 2.
- C. Huitema: Routing in the Internet
  - The 2nd version is recommended.
  - Chapters 1-6, 9-10 and 12-13.
- Specifications, RFCs, and Internet-drafts
  - Downloadable, links on course page
- Course handouts (via Edita) in Finnish
  - English versions on course homepage

S-38.121 / RKa, NB / S-03

1\_5

## Course requirements

- **Goal:** to understand routing on a functional level in different networks.
- **Requirements:** Exam + ½ of the exercises correctly solved and submitted

S-38.121 / RKa, NB / S-03

#### **Exercises**

- 5 exercises, 6 exercise lectures
- Exam points
  - -4 (no exercises done) ... +4 (all exercises done correctly)
- Return your answers before the following exercise lecture begins.
  - For example, you should submit your answer of exercise 1 before the lecture of exercise 2 begins.
- You may bring your answers to the exercise class, submit to the mailbox or send email to the assistant.
  - The mailbox is located in the corridor of 2nd floor near the G-wing.

S-38.121 / RKa, NB / S-03

## What is routing?

#### Routing

= a process of directing the user traffic from source to destination so that the user's service requirements are met and the constraints set by the network are taken into account.

#### Objectives of routing:

- maximization of network performance or throughput and minimization of the cost of the network
- optimization criteria may be amount of carried traffic (blocking probability), bandwidth, delay, jitter, reliability (loss), hop count, price.
- administrative or policy constraints limit the selection.

# The 1st key function of routing is collection of network state information and information about the user traffic

- User service requirements
- Location of the users
- Description of network resources and use policies
- Predicted or measured amount of traffic or resource usage levels

This information is used in route calculation and selection

S-38.121 / RKa, NB / S-03

1\_0

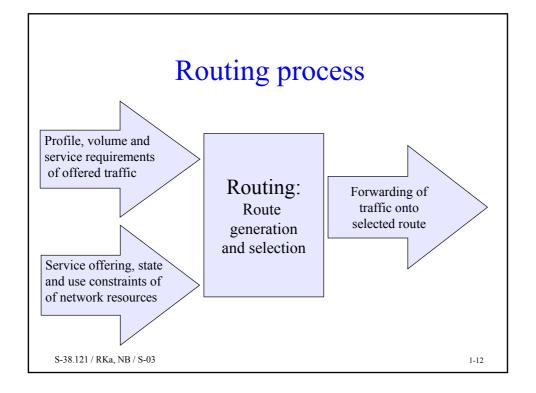
#### Core function of routing is the generation and selection of feasible or optimal routes

- A *feasible route* satisfies the service requirements and constraints set by the user and the network
- An *optimal route* is the best based on one or many optimization criteria
- Depending on the routing algorithm may require heavy processing. If many criteria are used, the algorithm often becomes NP-complete i.e. not usable in practical networks.

S-38.121 / RKa, NB / S-03

## The 3rd key function is forwarding the traffic onto the selected route

- Connection oriented traffic
  - Before traffic can start to flow, a connection needs to be established (switched)
- Connectionless traffic
  - The user traffic itself carries info about the route,
     or an indication how to select the route
  - Packet forwarding in a router



#### When is routing optimal?

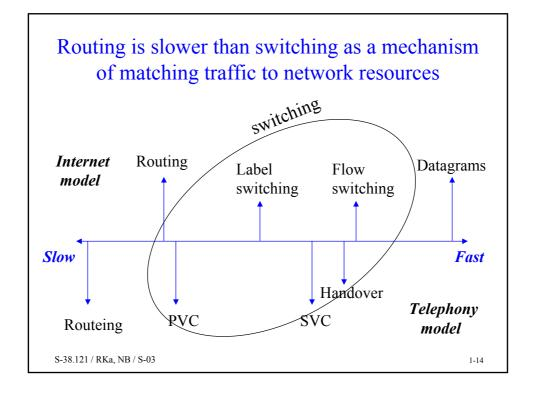
From the user point of view:

• Minimum probability of blocking, delay, jitter, loss or maximum bandwidth ...

Network point of view:

 Maximum network throughput. Requires short routes, while excess traffic need to be directed to least loaded parts of the network. At the same time user service requirements need to be met.

It follows that routing is a complex optimization problem. Most times the optimum cannot be found in a closed form. Therefore, we are interested in near-optimal, heuristic approximations.



# Services and service architectures rely on different resource management models Internet model Call ?

## Each of the three key functions of routing can be either centralized or distributed

Emerging in

UMTS/3G

#### Centralized

S-38.121 / RKa, NB / S-03

- Eases management and may reduce cost
- A centralized function is vulnerable
- Centralized routing reacts slowly to state changes

#### Distributed

SVC

• Distributed routing can be based on replication or cooperation between nodes (peer-to-peer distributed system)

**Telephony** 

model

- Fault tolerant
- Reacts quickly
- Scales well

S-38.121 / RKa, NB / S-03

#### Routing in circuit switched networks

S-38.121 / RKa, NB / S-03

1\_17

### Routing in circuit switched networks

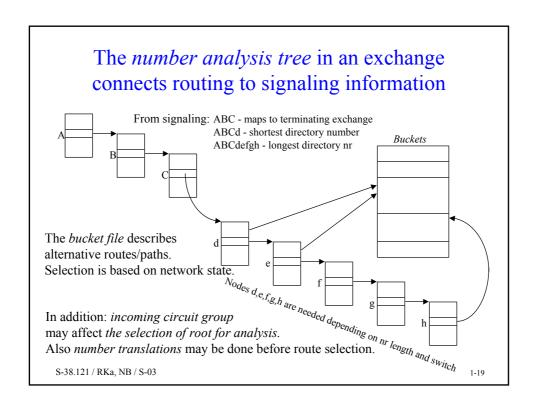
Because a subset of functions is performed during off-line network design, we talk about routeing (*väylöitys*).

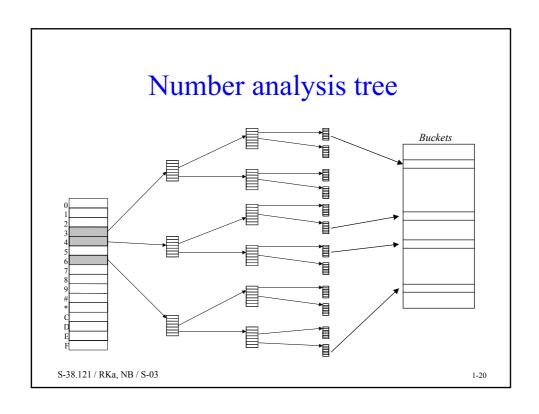
Examples of routing algorithms:

- FHR Fixed Hierarchical Routing (hierarkinen väylöitys)
- AAR Automatic Alternate Routing (vaihtoehtoinen väylöitys)
- DAR Dynamic Alternative Routing (dynaaminen vaihtoehtoinen väylöitys)
- DNHR Dynamic Nonhierarchical routing (*dynaaminen ei-hierarkinen väylöitys*)

Lots of country-, operator- and vendor-specific variations.

S-38.121 / RKa, NB / S-03





# Properties of number analysis in PSTN

- In originating and transit exchanges, only the leading digits need to be analyzed. "ABC..."
- The terminating exchange needs to analyze also the rest of the digits "...defgh" to find the identity of the subscriber's physical interface

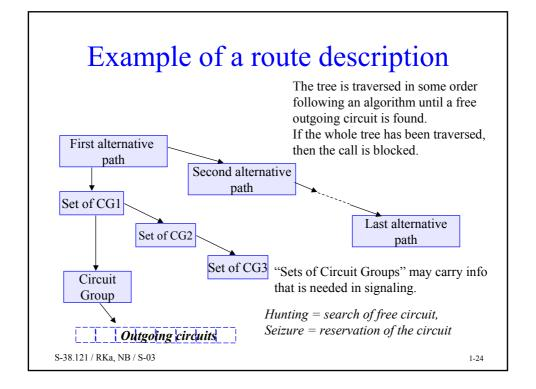
S-38.121 / RKa, NB / S-03

#### Semantics of (E.164) directory numbers

- A directory number points to a subscriber or a service
- A *subscriber number* is at the same time the *routing number* as well as the "logical" directory number
- Subscriber number portability breaks this 1-1 mapping
- A *service number* is always only "logical" and requires a number translation to the corresponding routing number
- It must be possible to deduce the price of the call based on the dialed digits. Therefore, the allocation of directory=routing numbers is tied to geography and network topology. Plain routing numbers are tied to network topology for convenience.

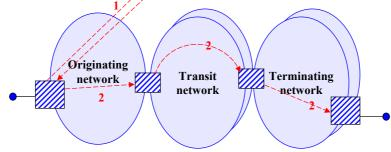
#### Typical properties of number analysis

- Analysis may take as input
  - dialed digits
  - incoming circuit group, origin or subscriber category (e.g. operator)
- Analysis output may include
  - a set of alternative paths
  - translated number (e.g. for an 0800-number):
     It may be necessary to repeat the analysis with the translated number as input
- Analysis trees are built by the operator using MML-commands based on the routing plan. (MML=man-machine language)



## Number portability requires a number translation prior to routing





The figure present the solution to operator to operator nr portability adopted in Finland in principle.

S-38.121 / RKa, NB / S-03

1-25

## How to do routing if one or some of the networks are based on IP?

SCP
(Service Control Point)

Originating network

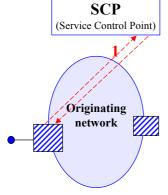
Transit network

Terminating network

2

S-38.121 / RKa, NB / S-03

## Service numbers require number translation



- 800-numbers, 700-numbers, 020-numbers
- Number translation can be done using IN or in an Exchange.
- Mobile numbers always require translation for a mobile terminated call
  - MS-ISDN  $\rightarrow$  MSRN by HLR
- Management of number translation is easier in IN. An exchange is faster

1-27

- (n x 100 ms vs. 1 ms).

S-38.121 / RKa, NB / S-03

Gateway Location is the Telephony Routing problem across a hybrid IP/Switched Circuit Network +358-9-4511234 +358-9-657123 GW +1212-5566771 john.doe@firma.com +44-181-7551234 GW Internet SCN 0800-2121 GW +1800-212133 +1800-313122 S-38.121 / RKa, NB / S-03

# Network dimensioning and routing are dual tasks

- In *routing*, network dimensioning is given. The task is to determine how to transfer the offered traffic when network topology, link and node capacities are known.
- In *dimensioning*, the routing method and service level requirements are given. The task is to form a route plan and dimension the links (and nodes).

S-38.121 / RKa, NB / S-03

routing - väylöitys dimensioning - mitoitus

1\_20

## Routing systems are classified according to dynamic properties

#### Static routing

- Does not consider the current state of the network nor changes in traffic matrix.
- Naturally takes into account the state of individual resources.

#### **Dynamic routing**

- Dynamically reacts to changes in traffic load, traffic matrix and network state.
- Link and node failures.
- Requires continuous processing by network nodes.

S-38.121 / RKa, NB / S-03

# Traditional routing in the PSTN (ISDN) is static

- Based on predicted traffic and a-prior knowledge of network topology and state
- Off-line network design produces the routing tables
- Is quite sufficient for example in the Finnish PSTN.

S-38.121 / RKa, NB / S-03

1-31

## Adaptive routing can make more efficient use of network resources

- The collection of state information may be centralized or distributed
- Routing protocols are used in Internet.
- E.g. Internet and newest PSTN routing systems.
- It does not always pay off to react quickly to state changes, if the distribution of state change takes too much time.

S-38.121 / RKa, NB / S-03

#### Dynamic predictive routing is an intermediate concept and is based on predicted traffic

- The use of the terms *static*, *dynamic*, and *adaptive* routing varies in different sources.
- Even static routing hunts and seizures circuits -i.e.adapts to local network state.
- Dynamic (predictive) routing can for example use a set of routing tables, where each table is adapted to a time interval during a day
  - E.g. in USA, DHNR improved network throughput considerably due to time difference between the east and west coasts.

S-38.121 / RKa, NB / S-03

## The selection of route may be based on

## global or local information

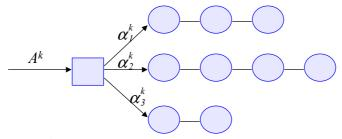
#### Global information

- Efficient use of the network
- A lot of information. Real-time collection and distribution is difficult
- Vulnerable if centralized
- E.g. TINA architecture

#### Local information

- The solution is distributed. The nodes are autonomous.
- Scales to a network of any size.
- The goal is to find algorithms that are near optimal.

## Traffic can be distributed to alternative paths



 $\sum_{p} \alpha_{p}^{k} = 1$ 

The load balancing coefficients  $\alpha_n^k$  can be constant or be based on measurements.

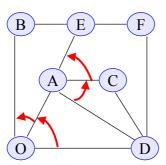
In Finland needed e.g. for load distribution between alternative transit networks. We talk about percent-routeing.

S-38.121 / RKa, NB / S-03

| percent-routing – prosenttiväylöitys

1-35

# Alternative routing is the basic family of routing methods in PSTN



- O = Origin of the call
- D = Destination of the call

Arrows show traffic overflow or the order of selection.

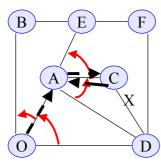
All alternate paths (routes) are described in node routing tables. Design and maintenance of the tables is done off-line.

- The described alternate routes do not necessarily cover all possible routes present in the topology.
- Selection takes place using a given algorithm the first available path is always selected.

S-38.121 / RKa, NB / S-03

alternative routing – vaihtoehtoinen väylöitys

#### Example: Alternate routes O - D are



Primary: (o, d) Alternatives: (o, a, d)

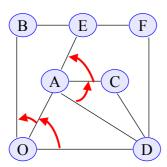
(o, a, c, d) (o, a, e, f, d) (o, b, e, f, d)

If the call has progressed to node C and there are no free circuits on (c, d)

- The call can be either blocked, or...
- The call can be returned to A (*cranckback*) and A may try another alternative depending on the algorithm.

S-38.121 / RKa, NB / S-03

## Optimality can be viewed either from the point of view of the user or the network



Primary: (o, d) Alternatives: (o, a, d)

(o, a, c, d) (o, a, e, f, d) (o, b, e, f, d)

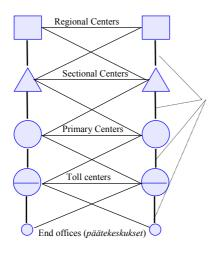
From the point of view of an individual call it is best to have as many alternatives as possible.

From network point of view, number of alternatives must be restricted.

E.g. (o, b, e, f, d) reserves 4 links, but (o, d) only one!

S-38.121 / RKa, NB / S-03

#### FHR – Fixed Hierarchical Routing

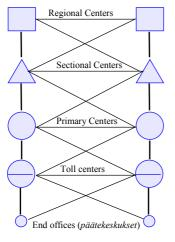


- Most traditional variant of alternate routing in PSTN
- Hierarchical levels are connected by a final trunk group (FTG) (viimeinen vaihtoehtoinen yhdysjohtoryhmä)
- *Hierarchical distance* = number of trunk groups between the exchanges

S-38.121 / RKa, NB / S-03

1-39

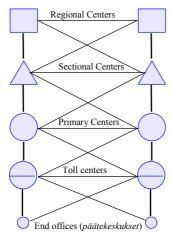
## FHR routing algorithm



- Path selection is based only on leading dialled digits (terminating end office).
   The origin of the call has no effect.
- 2. A node always selects the first available circuit group for an offered call among the alternatives.
- 3. Alternative paths are ordered according to ascending hierarchical distance measured from the current node to the terminating node.
- 4. Last alternative path always uses the final trunk group. If there are no free circuit on the FTG, the call is blocked.
- In different networks, variants of these basic principles can be used.

S-38.121 / RKa, NB / S-03

# Properties of Fixed Hierarchical Routing



- Sets minimal requirements for the nodes
- Loops (call circulating in a loop) are not possible.
- Divides nodes into *end offices* and *transit nodes*. From the point of view of digital exchange technology, transit capability is almost a subset of end office capability.
- Can be shown to rather far from optimal in terms of network resource usage.

S-38.121 / RKa, NB / S-03

1-4

## DNHR – Dynamic Nonhierarchical Routing

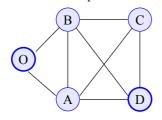
- C B A D
- AT&T transit network, mid-1980's early 1990's
- All exchanges are equal there is no hierarchy.
- A circuit group can be final for some call and non-final for another.
- Length of alternative paths is 2 hops, because long alternative routes are problematic under overload in the network.
- Uses a series of routing tables, one is selected based on the time of the day.
- DNHR uses crankback.
- Generation and optimization of routing tables requires centralized traffic data collection
  - > Network Management

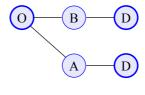
S-38.121 / RKa, NB / S-03

# The *route tree* describes the routing method

Network example:

Routing tree for calls from O to D:



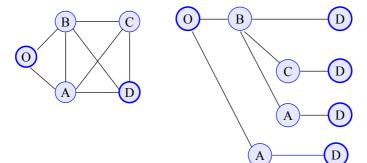


- The tree is traversed from the top to the bottom
  - Gives order of overflow
- In this example overflow control remains in O
  - OOC Originating Office Control (lähtökeskusohjaus)

S-38.121 / RKa, NB / S-03

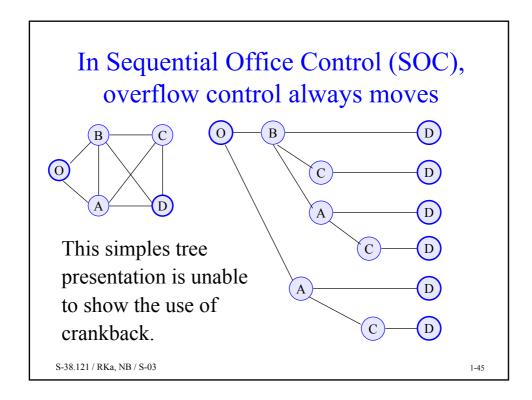
1\_43

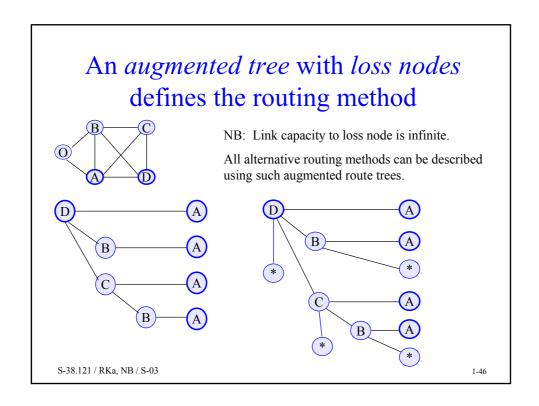
#### Overflow control can move



- Overflow control moves to B, if a circuit (0,b) is available.
- If outgoing circuits in B are all reserved:
  - blocking if there is no crankback
  - crankback returns the overflow control back to O

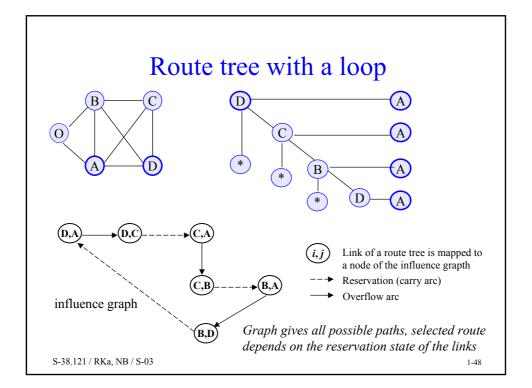
S-38.121 / RKa, NB / S-03





# *Influence graph* shows the presence or absence of routing loops

- If routing is based on SOC and alternative paths are longer than 2 hops, loops are possible.
- Mutual overflow (from link A to link B and from B to A) *may* also be undesirable.
- Influence graph can also define and analyze a partial order in a network.

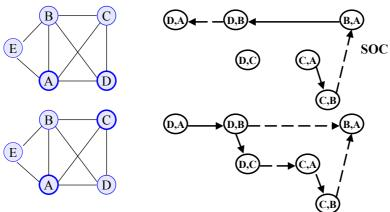


# Influence graph can be presented in an algebraic form

- $\sigma(i, j)$  For trunk group i, and calls destined for j, indicates number of the trunk group to which a blocked call will overflow.
- $\rho(i, j)$  For trunk group i, and calls destined for j, indicates number of the trunk group to which calls that are carried on i will be offered.
- Existence of a loop in the influence graph is equivalent with the existence of a routing loop in the network design.
- Lots of well known standard algorithms for graphs exist
   Loops are easy to find.

S-38.121 / RKa, NB / S-03

#### Mutual overflows are revealed by superposition of influence graphs



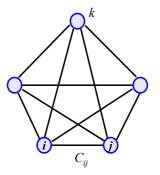
If there are no loops, a partial order exists in the network. Dimensioning and modelling of the routing are simplified in case a partial order exists.

#### Adaptive routing

- Computer controlled exchanges can use a more varied set of input data for route calculation than just dialed digits.
- Alternate Routing allocates traffic to a small set of alternative paths in a predetermined order.
- Adaptive routing allocates traffic to a possible large set of alternative paths without a pre-determined order.
- Value function is calculated for the alternatives determining the selection of the path among all alternatives.
- Variations are based on the type of the value function, way of collecting input data for the value function etc.

S-38.121 / RKa, NB / S-03

#### DAR – Dynamic Alternative Routing (1)



DAR works in a full mesh network

Paths directly from node *i* to node *j* and alternate paths of max two hops are allowed.

 $r_{ij}$  - link reservation parameter of link i,j.

k(i,j) - current alternate tandem node for traffic from node i to node j on the alternate path

A call from node i to node j is always offered first to the direct link and is carried on it if a circuit is available. Otherwise, the call is offered to the two hop alternate path through node k. The call succeeds, if  $r_{ik}$  and  $r_{kj}$  circuits are free. If not, the call is blocked and a new k is selected,

#### DAR – Dynamic Alternative Routing (2)

- A call using a two hop alternative path can cause blocking of many subsequent calls if it is allowed to reserve the last circuit.
- Without the link reservation parameter, r<sub>ij</sub>, the state of the network is unstable (or bistable) – the amount of max through-connected traffic alternates between two level – the network oscillates.
- E.g. *N* nodes, *N*(*N*-*I*) links, each have *M* circuits. Each node originates *p* calls.

If calls use only direct links  $\Rightarrow p \ N \le N \ (N-1) \ M$  $\Rightarrow p \le (N-1) \ M$ 

If all calls use 2 circuits  $\Rightarrow$ Total is 2pN circuits  $\leq N(N-1) M \Rightarrow p \leq (N-1) M/2$ 

S-38.121 / RKa, NB / S-03

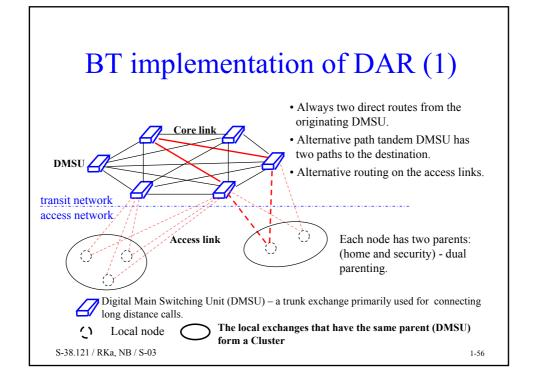
1\_53

#### DAR – Dynamic Alternative Routing (3)

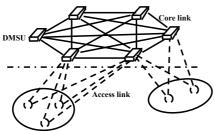
- Even on high capacity links *r* is a small value.
- It is even sufficient that  $r \neq 0$  is defined only for the first link on the alternative paths.
- If one call is allowed to try more than one alternative two hop path, the value of *r* must be increased.

#### **DAR** variants

- Current tandem node is switched when the last allowed circuit is reserved on the alternative path.
- Some alternative nodes may be better than others → the selection of a new tandem node can be weighted to favor good nodes instead of being just random.
- If a lot of traffic is carried on the alternative route, it can be distributed to several current alternative paths each of which is switched independently.



## BT implementation of DAR (2)



BT has more than 60 DMSU's.

#### Possibilities:

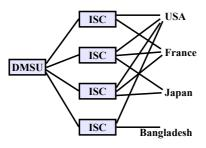
- Incoming and outgoing traffic on Access links can go primarily thru different parents.
- Extension of the Scenario to multiparent network.
- Nrof parents per access node can vary.
- Nrof alternative tandem nodes is N-3.

#### Last Chance priority

- Incoming traffic that has reached the destination parent has only one chance to succeed.
- Therefore, it makes sense to define a trunk reservation parameter for Access links so that outgoing traffic is not allowed to reserve the last circuit on the primary access link for terminating traffic.

S-38.121 / RKa, NB / S-03

# Adaptive routing in a (international) partial mesh network

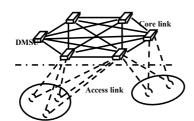


#### Alternatives:

- ISC-to-country link reservation status is passed to DMSU which offers outgoing traffic to least loaded ISC – needs additional signaling.
- Proportionate routing (kuormanjako) needs reliable predictions of traffic
- Crankback from ISC if int-links reserved –
  in overload the processing load in nodes
  grows quickly: call is transferred back and
  forth from one ISC to another + Additional
  capacity from DMSU to ISC can degrade
  the overall performance.
- DAR with fixed primary-ISC problem is how to allocate the primary roles to ISC's.
- DAR to one primary ISC, switch to alternative ISC if a call is blocked – one call has only one chance to succeed. This turns out to be the best algorithm!

S-38.121 / RKa, NB / S-03

## Comparison of DAR variants



#### Alternative algorithms:

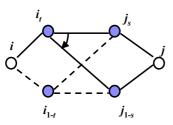
- Outgoing traffic always offered to parent *i* and terminating traffic to parent *j*. In the full mesh transit network direct and all two alternative paths are allowed (single parenting) high blocking probability.
- 2. All four direct routes are allowed, least loaded is chosen (LLR-least loaded routing).
  - NB: This requires distribution of the reservation state information! Performance approaches to theoretical optimum.
- B. We are interested in finding a method with performance approaching to LLR, but such that it is easy to implement ⇒ sticky principle and last

chance priority.

S-38.121 / RKa, NB / S-03

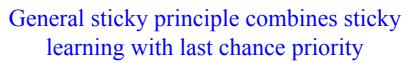
1-59

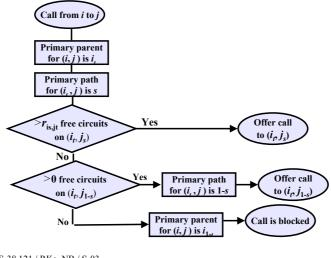
## Sticky principle retains a path if a call succeeds and skips the path if blocking occurs



- 1. Primary parent of node i towards j is  $i_t$
- 2. Primary destination parent of tandem  $i_t$  towards j is  $j_s$
- 3. If call succeeds thru  $i_t j_s$ , primary roles are retained.
- 4. If blocking occurs thru  $i_t j_s$ , call is offered to  $i_t j_{1-s}$ , if success,  $i_t$  adopts  $j_{1-s}$  as the primary choice towards j.
- 5. If 4 is fails, call is blocked and i adopts  $i_{1-t}$  as the primary choice towards j.

S-38.121 / RKa, NB / S-03

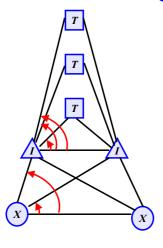




S-38.121 / RKa, NB / S-03

1-61

## RCAR - Residual Capacity Adaptive Routing is used in Canada



- Implementation name: DCR dynamic call routing/Telecom Canada
- Info about outgoing circuit reservation status, number of blocked calls and CPU load is collected each 10s to a centralized network management center. The center calculates and downloads new routing tables for I and T switching nodes.
- The idea is to choose the path with most free circuits
- Improves network performance significantly.
- Adapts quickly to unusual traffic patters and to link and node failures.
- Benefits relate to time difference between coasts.
- Vulnerable to failure of management center. Falls back to FHR model, if the center stops.

S-38.121 / RKa, NB / S-03